

# papiNet

## **ShippingInstructions**

papiNet Standard - Version 2.31

**Documentation** 

Global Standard for the Paper and Forest Products Supply Chain

> Build V2R31\_20231018 Date 2023-10-28

> > **Production Build**

### Copyright

Copyright 2000 - 2023 papiNet G.I.E ("papiNet") and International Digital Enterprise Alliance, Inc. ("IDEAlliance") collectively "Copyright Owner". All rights reserved by the Copyright Owner under the laws of the United States, Belgium, the European Economic Community, and all states, domestic and foreign. This document may be downloaded and copied provided that all copies retain and display the copyright and any other proprietary notices contained in this document. This document may not be sold, modified, edited, or taken out of context such that it creates a false or misleading statement or impression as to the purpose or use of the papiNet specification, which is an open standard. Use of this Standard, in accord with the foregoing limited permission, shall not create for the user any rights in or to the copyright, which rights are exclusively reserved to the Copyright Owner.

papiNet, IDEAlliance, and the members of all papiNet Groups (collectively and individually, "Presenters") make no representations or warranties, express or implied, including, but not limited to, warranties of merchantability, fitness for a particular purpose, title, or non-infringement. The presenters do not make any representation or warranty that the contents of this document are free from error, suitable for any purpose of any user, or that implementation of such contents will not infringe any third party patents, copyrights, trademarks or other rights. By making use of this document, the user assumes all risks and waives all claims against Presenters.

In no event shall Presenters be liable to user (or other person) for direct, indirect, special or consequential damages arising from or related to any use of this document, including, without limitation, lost profits, business interruption, loss of programs, or other data on your information handling system even if Presenters are expressly advised of the possibility of such damages.

### **Use of Documents in papiNet Implementations**

Documents may be used as templates for a papiNet implementation. The Presenters grant the right to modify and edit them to fit an actual implementation project provided all copies display the copyright and any other proprietary notices contained in this document. Such modified documents must not be distributed beyond the trading partners implementing or maintaining a papiNet connection.

Table of Contents	
Copyright	2
Use of Documents in papiNet Implementations	
Table of Contents	
ShippingInstructions Documentation	
ShippingInstructions e-Document Overview	
The Scope of ShippingInstructions e-Document	
Business Rules for ShippingInstructions	
Processing the ShippingInstructions e-Document	
Understanding the Diagrams and Content	
ShippingInstructions Root Element	
ShippingInstructions	
Primary Elements	
ShippingInstructionsHeader	
ByProduct	
ShippingInstructionsLineItemByProduct	
ByShipTo	
ShippingInstructionsLineItemByShipTo	
ShippingInstructionsSummary	
Appendix	
ShippingInstructions Scenario Listing	
Scenario A	
Scenario B	
Scenario C	
Scenario D	
Scenario E	
Scenario F	
	20

### **ShippingInstructions Documentation**

#### **ShippingInstructions e-Document Overview**

The ShippingInstructions e-Document communicates delivery information for product(s) supported by a purchase order. After a buyer sends a seller a PurchaseOrder, the buyer may send shipping instructions when notified the goods are ready to ship by an InitialShipmentAdvice type of DeliveryMessage e-Document, or when the shipment details for the product are finalized.

The line item in the ShippingInstructions e-Document is either by Product, when one product is being sent to multiple locations, or by Ship To when multiple products are being sent to the same location. Each line item in the ShippingInstructions e-Document refers either to a product included in a PurchaseOrder or to a product contained in a line item of a purchase order.

The ShippingInstructions e-Document specifies delivery locations, schedule(s), and quantities for the product(s) in the PurchaseOrder. The schedule may define a specific date and/or time for delivery or include a time range (defined by date and/or time).

When the product(s) are actually shipped the seller would send a DeliveryMessage e-Document to the buyer.

#### The Scope of ShippingInstructions e-Document

The ShippingInstructions e-Document may include:

- Products and quantities to be delivered
- Requested delivery date and time
- Ship-to party
- Means of transport
- Carrier party

### **Business Rules for ShippingInstructions**

The following tables list the business rules that apply to each CallOff e-Document type. There are no general rules that apply to both e-Document types. For the purposes of this discussion the term "ShippingInstructions line item" refers to either the ByProduct or ByShipTo elements.

#### **General Business Rules**

Identifier	Business Rule
SHIP001	A ShippingInstructions e-Document has to have one or more ShippingInstructions line items.
SHIP002	A ShippingInstructions e-Document has transport characteristics in a one-to-one relationship with the ShipToParty. See business rule SHIP006.
SHIP003	A ShippingInstructions e-Document must specify one DeliverySchedule for each ShippingInstructions line item.

SHIP004	The DeliverySchedule must specify at least one ShippingInstructions item quantity
SHIP005	A ShippingInstructions line item must specify either a PurchaseOrderLineItem from an existing PurchaseOrder or specify a Product.
SHIP006	[obsolete]
SHIP007	A buyer can issue a ShippingInstructions cancellation to the seller.

## **Business Rules ShippingInstructions, MessageType = Confirmation**

Identifier	Business Rule
SHIP008	The ShippingInstructions Confirmation e-Document mirrors the ShippingInstructions e-Document—in other words:
	<ul> <li>ShippingInstructions by Product is confirmed using the ShippingInstructions Product element.</li> </ul>
	<ul> <li>ShippingInstructions PurchaseOrderLineItem is confirmed using the ShippingInstructions PurchaseOrderLineItem.</li> </ul>
SHIP009	The ShippingInstructions – ShippingInstructions Confirmation messaging loop is closed by an e-Document containing a status of Accepted at the document, header, and line item levels.

### **Processing the ShippingInstructions e-Document**

The buyer sends the first ShippingInstructions e-Document, which can then be accepted, amended, cancelled, or rejected by the seller via a shipping instructions confirmation. Subsequent ShippingInstructions e-Documents can be sent by the buyer with the seller responding using a shipping instructions confirmation. It is not mandatory to respond with a shipping instructions confirmation.

#### Notes:

- A buyer can include delivery schedule(s) for the product(s) either in a ShippingInstructions e-Document or in the purchase order itself.
- While a ShippingInstructions e-Document does not need to refer to a purchase order, a purchase order must exist for the seller to apply the delivery to. A ShippingInstructions e-Document cannot be used as a PurchaseOrder.
- When sending ShippingInstructions by product a purchase order must have been sent to the supplier prior to the ShippingInstructions e-

Document as the supplier must have a purchase order in order to carry out the delivery.

e-Document processing depends on the e-Document type and on the values of status attributes at the e-Document, header, and line item levels. The status at the e-Document level determines the possible statuses at the header and line item levels.

The buyer has the option of including delivery schedule details in a purchase order or in the optional ShippingInstructions e-Document that follows. For the original ShippingInstructions e-Document from the buyer to the seller, the statuses at e-Document, header, and line item level are all set to "Original".

The seller or seller representative then responds with a shipping instructions confirmation e-Document. If the seller accepts the shipping instructions and sets the status at all three levels to "Accepted", that shipping instructions confirmation e-Document ends the shipping instructions exchange loop.

However, the seller may also send back a shipping instructions confirmation e-Document with a status of "Amended" because of an amendment at the line item level. Alternatively, the seller may reject the shipping instructions request as a whole or send back an e-Document with the status of "Accepted" but a line item that is either pending or rejected. In any of these cases, the shipping instructions confirmation e-Document would end with the buyer sends back a ShippingInstructions e-Document with the status of "Accepted" at every level.

The buyer can also resend a ShippingInstructions e-Document with the status of "Amended" or "Cancelled". In this case, the shipping instructions exchange loop ends when the seller sends back a shipping instructions confirmation e-Document with the status of "Accepted" at all three levels.

If, when sending a ShippingInstructions e-Document, the buyer or seller wishes to communicate that nothing has changed in a portion of the e-Document then a ShippingInstructionsStatusType of "NoAction" may be used. The "NoAction" status is used to support the sending of the entire e-Document, for context, while communicating that certain aspects have not changed. The "NoAction" status is not available at the e-Document level (the root, level).

#### Status Values Used When Processing the ShippingInstructions e-Document

The status values that are used when processing the ShippingInstructions e-Document are:

- Original Indicates that this is the first transmission of the CallOff e-Document
- Accepted Indicates that either the buyer or the seller has accepted the conditions in the previous e-Document in the loop. It is possible, however, for an individual line item to be rejected or pending in this situation.
- Amended Indicates that the buyer wants to amend a previous

ShippingInstructions e-Document or that either the buyer or seller is amending the conditions in the previous e-Document in the loop.

- Cancelled Indicates that the buyer wants to cancel the ShippingInstructions e-Document.
- Rejected Indicates that either the buyer or seller is rejecting the conditions in the previous e-Document in the loop.

If the status of the ShippingInstructionsStatusType attribute is "Original", then the status in both the ShippingInstructionsHeaderStatusType and ShippingInstructionsLineItemStatusType attributes is also "Original".

If the status in the ShippingInstructionsStatusType Field is "Accepted", then the status in the ShippingInstructionsHeaderStatusType and ShippingInstructionsLineItemStatusType fields can be:

- "Accepted" Indicates that the buyer or seller accepts either the header or line item.
- "Rejected" (only at the line item level) Indicates that the buyer or seller rejects the conditions specified at the header or line item level.

If the status in the ShippingInstructionsStatusType attribute is "Amended", then the status in the ShippingInstructionsHeaderStatusType and ShippingInstructionsLineItemStatusType fields can be:

- "Accepted" Indicates that the buyer or seller accepts either the header or line item.
- "Amended" Indicates that either the buyer or seller has changes to the header or line item.
- "Rejected" (only at the line item level) Indicates that the buyer or seller rejects the conditions specified at the header or line item level.
- "NoAction" Indicates that nothing has changed at either the header or line-item level.

If the status in the ShippingInstructionsStatusType attribute is "Cancelled", then the status in both the ShippingInstructionsStatusType and ShippingInstructionsLineItemStatusType fields is "Cancelled".

If the status in the ShippingInstructionsStatusType attribute is "Rejected", then the status in both the ShippingInstructionsHeaderStatusType and ShippingInstructionsLineItemStatusType is "Rejected".

### **Understanding the Diagrams and Content**

This section provides an explantion of the graphical view and descriptive content associated with the schema structures.

- The graphics contain elements, attributes, content model indicators, cardinality indicators, and data type information.
- Associated with each graphic are the definitions for the parent item and any associated child items. All attributes are listed first, followed by the elements.
- Children are grouped together using, what is termed, a content model.
- Cardinality is communicated for each item.

Let's use the following sample graphic as an explanatory vehicle. This graphic displays a parent element that has four elements and two attributes.

#### **Elements:**

Elements are displayed using a simple rectangle.

- A required element has a solid outline.
- An optional element has a dashed outline.
- Repeatability is shown via a multip-page outline along with an indication of the repeatability in the bottom right-hand side of the element.
- If the element permits the entry of textual content three-horizontal lines appear in the upper left-hand corner (See, "OptionalMultiple").
- The element's data-type is displayed below the element name. (In addition a default value, if it exists, can be shown.
- If the element contains further element or attribute content a gray box appears at the right-hand middle portion of the outline (See, "RequiredSingle", OptonalSingle", RequiredMultiple").

#### **Attributes:**

Attributes are contained within a tabbed container that is labelled "attributes".

- A required attribute has a solid outline.
- An optional attribute has a dashed outline.

#### **Content model indicators:**

There are three possible types of content: "sequence", "choice", and "all". The sample above shows "sequence".

(sequence)

The sequence of the items to the right of the graphic (or below the text) are grouped together.

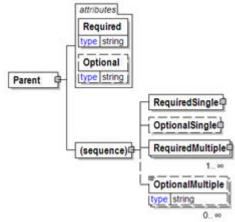
(choice)

A choice of the items to the right of the graphic (or below the text) is permitted.

(all)

All the items to the right of the graphic are required.

Content models can also display cardinality aspects (single, multiple, optional, required), these are shown in a way similar to elements.



### **ShippingInstructions Root Element**

#### **ShippingInstructions**

The ShippingInstructions element is the root element for the ShippingInstructions e-Document.

The ShippingInstructions e-Document communicates delivery information for product(s) supported by a purchase order.

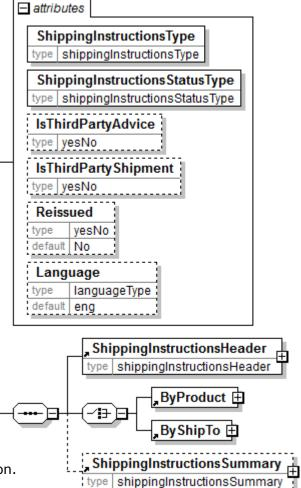
## ShippingInstructionsType [attribute]

ShippingInstructionsType is mandatory. A single instance is required.

ShippingInstructionType defines

the type of shipping instruction.

This item is restricted to the following list.



#### ShippingInstructionsConfirmation

Confirmation of the Shipping Instruction.

ShippingInstructions

#### **ShippingInstructionsDistribution**

Shipping Instruction serves as a billable order for shipping product that was produced under a previous manufacturing order.

#### **ShippingInstructionsPackaging**

To be deprecated in a future version. Guidance will be given to trading partners not to use this enumeration.

#### **ShippingInstructionsRouting**

ShippingInstructions issued in conjunction with a PurchaseOrder for shipping the product.

#### ShippingInstructionsStatusType [attribute]

ShippingInstructionsStatusType is mandatory. A single instance is required.

ShippingInstructions Status Type

This item is restricted to the following list.

#### **Accepted**

The supplied information is accepted.

#### **Amended**

The supplied information is changed.

#### Cancelled

The supplied information is cancelled. Items that have been cancelled are not included in totals on the summary levels of the e-document.

#### **Original**

The supplied information is the first version of that information.

#### Rejected

The supplied information is rejected.

#### IsThirdPartyShipment [attribute]

Shipment request to a party other than the party that ordered the product from the supplier

IsThirdPartyShipment is optional. A single instance might exist.

This item is restricted to the following list.

Yes

No

#### **IsThirdPartyAdvice**

An advice to a third party of a ShippingInstructions.

IsThirdPartyAdvice is optional. A single instance might exist.

This item is restricted to the following list.

Yes

No

#### Reissued [attribute]

Reissued is optional. A single instance might exist.

Either "Yes" or "No". Default is "No"

This item is restricted to the following list.

Yes

No

#### Language [attribute]

Language is optional. A single instance might exist.

The valid Alpha 2- and Alpha 3-character list of language codes in the ISO 639-1 and 639-2 international standards.

Information on the content of this attribute is available at: https://www.loc.gov/standards/iso639-2/php/code\_list.php

#### (sequence)

The sequence of items below is mandatory. A single instance is required.

#### **ShippingInstructionsHeader**

ShippingInstructionsHeader is mandatory. A single instance is required.

Information common to all items in a ShippingInstructions e-Document.

#### (choice)

[choice] is mandatory. A single instance is required.

#### **ByProduct**

ByProduct is mandatory. A single instance is required.

Identification takes place by product.

#### **ByShipTo**

ByShipTo is mandatory. A single instance is required.

ByShipTo

#### **ShippingInstructionsSummary**

ShippingInstructionsSummary is optional. A single instance might exist.

Summary information for the ShippingInstructions e-Document.

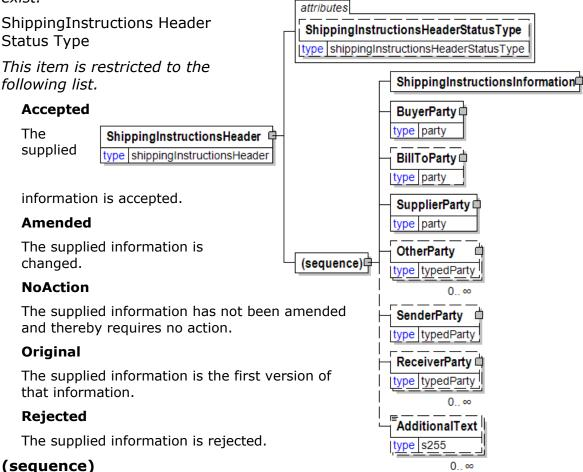
### **Primary Elements**

### **ShippingInstructionsHeader**

Information common to all items in a ShippingInstructions e-Document.

#### ShippingInstructionsHeaderStatusType [attribute]

ShippingInstructionsHeaderStatusType is optional. A single instance might exist.



The sequence of items below is mandatory. A single instance is required.

#### **ShippingInstructionsInformation**

ShippingInstructionsInformation is mandatory. A single instance is required.

A group item containing information unique to this ShippingInstructions and reference information used to identify the product to be shipped

#### **BuyerParty**

BuyerParty is mandatory. A single instance is required.

The legal entity to which the product is sold. Also commonly referred to as the soldto party or customer. If no OtherParty is defined as the Payer, the Buyer is the Payer.

#### **BillToParty**

BillToParty is optional. A single instance might exist.

The address where the invoice is to be sent.

#### **SupplierParty**

SupplierParty is mandatory. A single instance is required.

The organisation or business entity responsible for providing the product. SupplierParty is also the seller of the product, if Seller is not specified as OtherParty = Seller.

#### OtherParty

OtherParty is optional. Multiple instances might exist.

An organisation or business entity other than those specifically detailed within a business document.

#### **SenderParty**

SenderParty is optional. A single instance might exist.

The business entity issuing the business document, the source of the document.

 The entity responsible for the content. If the sender party has out sourced the message service to a third party the SenderParty is the issuer of the edocument and not the party performing the transmission service of the electronic message.

#### ReceiverParty

ReceiverParty is optional. Multiple instances might exist.

The business entity for whom the business document is intended, the destination of the document.

The entity interested in the content. If the receiver party has outsourced the message service to a third party the ReceiverParty is the intended party for the e-document and not the party performing the receiving service of the electronic message.

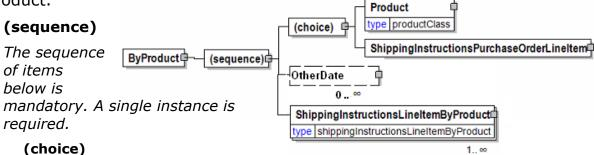
#### **AdditionalText**

AdditionalText is optional. Multiple instances might exist.

A text field that is used to communicate information not previously defined or for special instructions. To be used only for circumstances not covered by specific elements.

### **ByProduct**

Identification takes place by product.



[choice] is optional because of choice construct.

#### **Product**

Product is optional because of choice construct.

Product is a group item defining the article and its characteristics. Product is used to specify product characteristics organized by ProductIdentifier, ProductDescription, and Classification. Book Manufacturing, Label Stock, Paper, Pulp, Recovered Paper, Wood Products, and Virgin Fibre market segments have

defined their product characteristics and conversion features for implementation in papiNet.

#### **ShippingInstructionsPurchaseOrderLineItem**

ShippingInstructionsPurchaseOrderLineItem is optional because of choice construct.

Purchase order line item information for purchase order being referenced in ShippingInstructions.

#### **OtherDate**

OtherDate is optional. More than one instance can occur.

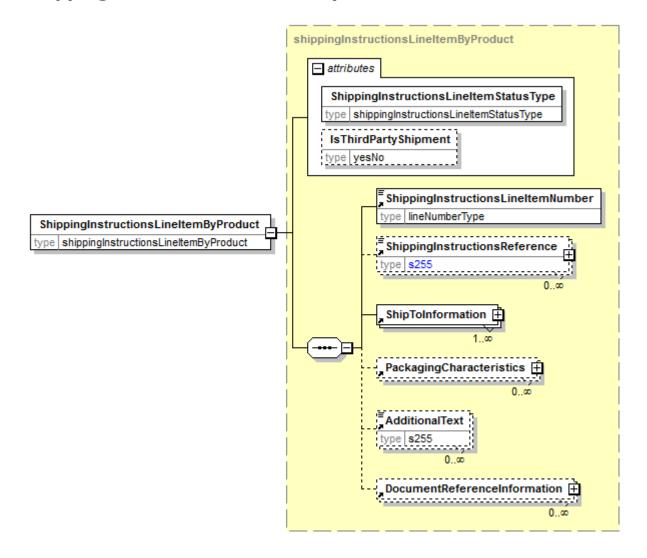
A date that may not be specifically detailed within a document (example: print date at the PurchaseOrderLineItem).

#### ${\bf ShippingInstructionsLineItemByProduct}$

ShippingInstructionsLineItemByProduct is mandatory. One instance is required, multiple instances might exist.

ShippingInstructionsLineItemByProduct

### **ShippingInstructionsLineItemByProduct**



ShippingInstructionsLineItemByProduct

#### ShippingInstructionsLineItemStatusType [attribute]

ShippingInstructionsLineItemStatusType is mandatory. A single instance is required.

ShippingInstructions Line Item Status Type

This item is restricted to the following list.

#### **Accepted**

The supplied information is accepted.

#### **Amended**

The supplied information is changed.

#### **Cancelled**

The supplied information has been cancelled. Items that have been cancelled are not included in totals on the summary levels of the e-document.

#### **NoAction**

The supplied information has not been amended and thereby requires no action.

#### **Original**

The supplied information is the first version of that information.

#### Pending

The supplied information is not complete and will be updated later.

#### Rejected

The supplied information is rejected.

#### **IsThirdPartyShipment** [attribute]

IsThirdPartyAdvice is optional. A single instance might exist.

Shipment request to a party other than the party that ordered the product from the supplier.

This item is restricted to the following list.

Yes

No

#### (sequence)

The sequence of items below is mandatory. A single instance is required.

#### ShippingInstructionsLineItemNumber

ShippingInstructionsLineItemNumber is mandatory. A single instance is required.

The sequential number that uniquely identifies the ShippingInstructions line item.

#### ShippingInstructionsReference

ShippingInstructionsReference is optional. Multiple instances might exist.

A group item detailing relevant references (such as ISBN) pertaining to the ShippingInstructions and/or product being shipped.

#### **ShipToInformation**

ShipToInformation is mandatory. One instance is required, multiple instances might exist.

Group element containing information about the ship to and delivery of a product.

#### **PackagingCharacteristics**

PackagingCharacteristics is optional. Multiple instances might exist.

An element containing carton or pallet packing information. PackagingCharacteristics can either have the BoxCharacteristics or PalletPackagingCharacteristics element not both.

#### **AdditionalText**

AdditionalText is optional. Multiple instances might exist.

A text field that is used to communicate information not previously defined or for special instructions. To be used only for circumstances not covered by specific elements.

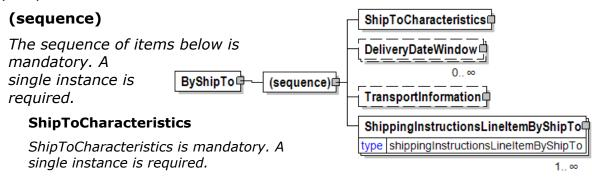
#### **DocumentReferenceInformation**

DocumentReferenceInformation is optional. Multiple instances might exist.

A group item containing reference information applicable to a document.

#### **ByShipTo**

ByShipTo



A group item that provides information important for the Ship-To Party.

#### **DeliveryDateWindow**

DeliveryDateWindow is optional. Multiple instances might exist.

A group item defining the date/time interval for delivery to take place. An element which may contain the estimated date for which delivery is expected. This date is not absolute.

#### **TransportInformation**

TransportInformation is optional. A single instance might exist.

A grouping element for transport information.

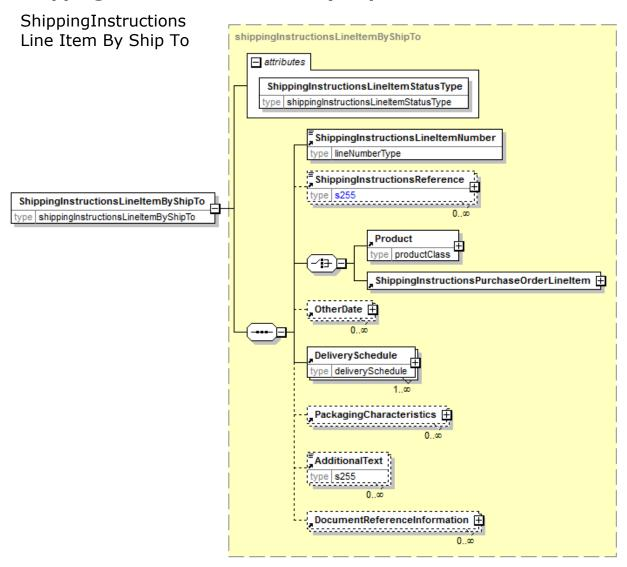
#### **ShippingInstructionsLineItemByShipTo**

ShippingInstructionsLineItemByShipTo is mandatory. One instance is required, multiple instances might exist.

ShippingInstructions Line Item By Ship To

Page: 17 of 28 Build V2R31\_20231018 Date 2023-10-28

### **ShippingInstructionsLineItemByShipTo**



#### ShippingInstructionsLineItemStatusType [attribute]

ShippingInstructionsLineItemStatusType is mandatory. A single instance is required.

ShippingInstructions Line Item Status Type

This item is restricted to the following list.

#### **Accepted**

The supplied information is accepted.

#### **Amended**

The supplied information is changed.

#### Cancelled

The supplied information has been cancelled. Items that have been cancelled are not included in totals on the summary levels of the e-document.

#### **NoAction**

The supplied information has not been amended and thereby requires no action.

#### **Original**

The supplied information is the first version of that information.

#### **Pending**

The supplied information is not complete and will be updated later.

#### Rejected

The supplied information is rejected.

#### (sequence)

The sequence of items below is mandatory. A single instance is required.

#### ShippingInstructionsLineItemNumber

ShippingInstructionsLineItemNumber is mandatory. A single instance is required.

The sequential number that uniquely identifies the ShippingInstructions line item.

#### ShippingInstructionsReference

ShippingInstructionsReference is optional. Multiple instances might exist.

A group item detailing relevant references (such as ISBN) pertaining to the ShippingInstructions and/or product being shipped.

#### (choice)

[choice] is mandatory. A single instance is required.

#### **Product**

Product is mandatory. A single instance is required.

Product is a group item defining the article and its characteristics. Product is used to specify product characteristics organized by ProductIdentifier, ProductDescription, and Classification. Book Manufacturing, Label Stock, Paper, Pulp, Recovered Paper, Wood Products, and Virgin Fibre market segments have defined their product characteristics and conversion features for implementation in papiNet.

#### **ShippingInstructionsPurchaseOrderLineItem**

ShippingInstructionsPurchaseOrderLineItem is mandatory. A single instance is required.

PurchaseOrder line item information for PurchaseOrder being referenced in ShippingInstructions.

#### **OtherDate**

OtherDate is optional. Multiple instances might exist

A date that may not be specifically detailed within a document (example: print date at the PurchaseOrderLineItem).

#### **DeliverySchedule**

DeliverySchedule is mandatory. One instance is required, Multiple instances might exist.

A group item defining a series of DeliveryDateWindow(s) in which specified quantities must be delivered.

#### **PackagingCharacteristics**

PackagingCharacteristics is optional. Multiple instances might exist.

An element containing carton or pallet packing information. PackagingCharacteristics can either have the BoxCharacteristics or PalletPackagingCharacteristics element not both.

#### **AdditionalText**

AdditionalText is optional. Multiple instances might exist.

A text field that is used to communicate information not previously defined or for special instructions. To be used only for circumstances not covered by specific elements.

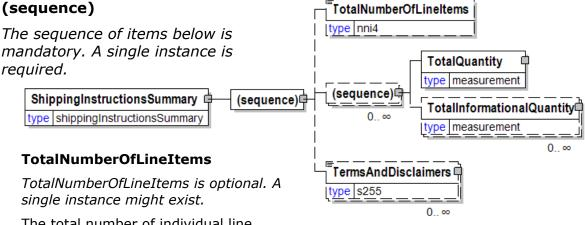
#### **DocumentReferenceInformation**

DocumentReferenceInformation is optional. Multiple instances might exist.

A group item containing reference information applicable to a document.

### **ShippingInstructionsSummary**

Summary information for the ShippingInstructions e-Document.



The total number of individual line

items in the document, regardless of the status or type.

#### (sequence)

The sequence of items below is optional. Multiple instances might exist.

#### **TotalQuantity**

TotalQuantity is mandatory. A single instance is required.

The total quantity of similar items in the business document. TotalQuantity is primarily used in the summary section of documents where it is repeatable to permit totaling for different units of measure.

#### **TotalInformationalQuantity**

TotalInformationalQuantity is optional. Multiple instances might exist.

A quantity that is used to communicate related information about the parent element. This element represents a total that is derived from individual line items.

#### **TermsAndDisclaimers**

TermsAndDisclaimers is optional. Multiple instances might exist.

An element that contains legal information with an indication of what the Language is.

## **Appendix**

**ShippingInstructions Scenario Listing** 

Scenario A	Original ShippingInstructions from Buyer, accepted by Supplier.
Scenario B	Original ShippingInstructions from Buyer, amended by Supplier, amendments accepted by Buyer.
Scenario C	Original ShippingInstructions from Buyer, ShippingInstructions line item rejected by Supplier, rejection accepted by Buyer.
Scenario D	Original ShippingInstructions from Buyer, pending status returned by Supplier, accepted status subsequently sent by Supplier.
Scenario E	Amendment to a ShippingInstructions Header details sent by Buyer, Amendment accepted by Supplier.
Scenario F	Amendment to a ShippingInstructions by Buyer, Supplier amends Buyer's amendment, which is accepted by the Buyer.

### Scenario A

Charlo A		
e-Document	ShippingInstructions	
Scenario	Original ShippingInstructions from Buyer, accepted by Supplier	
Outcome	ShippingInstructions is entered into the Supplier's system	
Initiator	Buyer	
Receiver	Supplier	
Preconditions	This Use Case assumes the Buyer has previously sent a PurchaseOrder to the Supplier and the Supplier has already Accepted the order.	
Trigger	None	
Step 1.	Buyer sends an original ShippingInstructions to the Supplier	
	Statuses sent within the e-Document:	
	<ul><li>ShippingInstructionsStatusType = "Original"</li></ul>	
	<ul> <li>ShippingInstructionsHeaderStatusType =</li> </ul>	

Page: 21 of 28 Build V2R31\_20231018 Date 2023-10-28

	"Original"
	<ul> <li>ShippingInstructionsLineItemStatusType = "Original"</li> </ul>
Step 2.	Supplier responds with a ShippingInstructionsConfirmation.
	Statuses sent within the e-Document:
	<ul><li>ShippingInstructionsStatusType = "Accepted"</li></ul>
	<ul> <li>ShippingInstructionsHeaderStatusType = "Accepted"</li> </ul>
	<ul> <li>ShippingInstructionsLineItemStatusType = "Accepted"</li> </ul>

#### Scenario B

enario B		
e-Document	ShippingInstructions	
Scenario	Original ShippingInstructions from Buyer, amended by Supplier, amendments accepted by Buyer	
Outcome	ShippingInstructions is entered into the Supplier's system. Buyer's system is updated to reflect Supplier changes.	
Initiator	Buyer	
Receiver	Supplier	
Preconditions	This Use Case assumes the Buyer has previously sent a PurchaseOrder to the Supplier and the Supplier has already Accepted the order.	
XML File	The name of any sample file.	
Trigger	None	
Step 1.	Buyer sends an original ShippingInstructions to the Supplier	
	Statuses sent within the e-Document:	
	<ul><li>ShippingInstructionsStatusType = "Original"</li></ul>	
	<ul> <li>ShippingInstructionsHeaderStatusType = "Original"</li> </ul>	
	<ul> <li>ShippingInstructionsLineItemStatusType = "Original"</li> </ul>	

Page: 22 of 28 Build V2R31\_20231018 Date 2023-10-28

Step 2.	Supplier responds with a ShippingInstructionsConfirmation with amended line item(s).
	Statuses sent within the e-Document:
	<ul><li>ShippingInstructionsStatusType = "Amended"</li></ul>
	<ul> <li>ShippingInstructionsHeaderStatusType = "Accepted"</li> </ul>
	<ul> <li>ShippingInstructionsLineItemStatusType = "Amended"</li> </ul>
Step 3.	Buyer responds with a ShippingInstructions, accepting the amended line item(s).
	Statuses sent within the e-Document:
	<ul><li>ShippingInstructionsStatusType = "Accepted"</li></ul>
	<ul> <li>ShippingInstructionsHeaderStatusType = "Accepted"</li> </ul>
	<ul> <li>ShippingInstructionsLineItemStatusType = "Accepted"</li> </ul>

### Scenario C

e-Document	ShippingInstructions
Scenario	Original ShippingInstructions from Buyer, Shipping¬Instructions rejected by Supplier, rejection accepted by Buyer.
Outcome	ShippingInstructions line item(s) is rejected (not entered) by the Supplier's system. Buyer's system is updated to reflect rejected line item(s).
Initiator	Customer
Receiver	Supplier
Preconditions	This Use Case assumes the Buyer has previously sent a PurchaseOrder to the Supplier and the Supplier has already Accepted the order.
Trigger	None
Step 1.	Buyer sends an original ShippingInstructions to the Supplier

Page: 23 of 28 Build V2R31\_20231018 Date 2023-10-28

	Statuses sent within the e-Document:
	<ul> <li>ShippingInstructionsStatusType = "Original"</li> </ul>
	<ul> <li>ShippingInstructionsHeaderStatusType = "Original"</li> </ul>
	<ul> <li>ShippingInstructionsLineItemStatusType = "Original"</li> </ul>
Step 2.	Supplier responds with a ShippingInstructionsConfirmation with Rejected line item(s).
	Statuses sent within the e-Document:
	<ul> <li>ShippingInstructionsStatusType = "Amended"</li> </ul>
	<ul> <li>ShippingInstructionsHeaderStatusType = "Accepted"</li> </ul>
	<ul> <li>ShippingInstructionsLineItemStatusType = "Rejected"</li> </ul>
Step 3.	Buyer responds with a ShippingInstructions, accepting the rejected line item(s).
	Statuses sent within the e-Document:
	<ul> <li>ShippingInstructionsStatusType = Accepted</li> </ul>
	<ul> <li>ShippingInstructionsHeaderStatusType = "Accepted"</li> </ul>
	<ul> <li>ShippingInstructionsLineItemStatusType = "Accepted"</li> </ul>

### **Scenario D**

e-Document	ShippingInstructions
Scenario	Original ShippingInstructions from Buyer, pending status returned by Supplier, accepted status sent by Supplier.
Outcome	ShippingInstructions is entered into the Supplier's system.
Initiator	Buyer
Receiver	Supplier
Preconditions	This Use Case assumes the Buyer has previously sent a PurchaseOrder to the Supplier and the

Page: 24 of 28 Build V2R31\_20231018 Date 2023-10-28

	Supplier has already Accepted the order.
Trigger	None
Step 1.	Buyer sends an original ShippingInstructions to the Supplier
	Statuses sent within the e-Document:
	<ul> <li>ShippingInstructionsStatusType = "Original"</li> </ul>
	<ul><li>ShippingInstructionsHeaderStatusType = "Original"</li></ul>
	<ul> <li>ShippingInstructionsLineItemStatusType = "Original"</li> </ul>
Step 2.	Supplier responds with a ShippingInstructionsConfirmation with one or more line item(s) pending confirmation.
	Statuses sent within the e-Document:
	<ul><li>ShippingInstructionsStatusType = "Amended"</li></ul>
	<ul> <li>ShippingInstructionsHeaderStatusType = "Accepted"</li> </ul>
	<ul> <li>ShippingInstructionsLineItemStatusType = "Pending"</li> </ul>
Step 3	Supplier later responds with a ShippingInstructionsConfirmation, accepting the pending line item(s).
	Statuses sent within the e-Document:
	<ul> <li>ShippingInstructionsStatusType = "Accepted"</li> </ul>
	<ul> <li>ShippingInstructionsHeaderStatusType = "Accepted"</li> </ul>
	<ul> <li>ShippingInstructionsLineItemStatusType = "Accepted"</li> </ul>

## Scenario E

e-Document	ShippingInstructions
	Amendment to a ShippingInstructions Header details sent by Customer, Amendment accepted by Supplier.

Outcome	ShippingInstructions amendments are entered into the Supplier's system.
Initiator	Buyer
Receiver	Supplier
<b>Preconditions</b>	This Use Case assumes :
	<ul> <li>The Buyer has previously sent a PurchaseOrder to the Supplier and the Supplier has already accepted the order.</li> </ul>
	<ul> <li>The Customer has previously sent a ShippingInstructions to the Supplier</li> </ul>
Trigger	Customer amends ShippingInstructions Header details
Step 1.	Buyer sends a ShippingInstructions to the Supplier with amended Header details
	Statuses sent within the e-Document:
	<ul><li>ShippingInstructionsStatusType = "Amended"</li></ul>
	<ul><li>ShippingInstructionsHeaderStatusType = "Amended"</li></ul>
	<ul><li>ShippingInstructionsLineItemStatusType = "Accepted"</li></ul>
Step 2.	Supplier responds with a ShippingInstructionsConfirmation with Accepted Header.
	Statuses sent within the e-Document:
	<ul><li>ShippingInstructionsStatusType = "Accepted"</li></ul>
	<ul> <li>ShippingInstructionsHeaderStatusType = "Accepted"</li> </ul>
	<ul> <li>ShippingInstructionsLineItemStatusType = "Accepted"</li> </ul>

### Scenario F

e-Document	ShippingInstructions
	Amendment to a ShippingInstructions by Buyer, Supplier amends Customers amendment, which is accepted by the Customer

Page: 26 of 28 Build V2R31\_20231018 Date 2023-10-28

Outcome	Amended ShippingInstructions is entered into the Supplier's system.
Initiator	Buyer
Receiver	Supplier
<b>Preconditions</b>	This Use Case assumes:
	<ul> <li>The Buyer has previously sent a PurchaseOrder to the Supplier and the Supplier has already accepted the order.</li> </ul>
	<ul> <li>The Buyer has previously sent a ShippingInstructions to the Supplier</li> </ul>
Trigger	Buyer amends ShippingInstructions Header details
Step 1.	Buyer sends a ShippingInstructions to the Supplier with amended Header details
	Statuses sent within the e-Document:
	<ul><li>ShippingInstructionsStatusType = "Amended"</li></ul>
	<ul> <li>ShippingInstructionsHeaderStatusType = "Amended"</li> </ul>
	<ul> <li>ShippingInstructionsLineItemStatusType = "Accepted"</li> </ul>
Step 2.	Supplier responds with a ShippingInstructionsConfirmation with further amendments to the Header details
	Statuses sent within the e-Document:
	<ul><li>ShippingInstructionsStatusType = "Amended"</li></ul>
	<ul> <li>ShippingInstructionsHeaderStatusType = "Amended"</li> </ul>
	<ul> <li>ShippingInstructionsLineItemStatusType = "Accepted"</li> </ul>

Step 3.	Buyer responds with a ShippingInstructions, accepting the amended header details.
	Statuses sent within the e-Document:
	<ul><li>ShippingInstructionsStatusType = "Accepted"</li></ul>
	<ul> <li>ShippingInstructionsHeaderStatusType = "Accepted"</li> </ul>
	<ul> <li>ShippingInstructionsLineItemStatusType = "Accepted"</li> </ul>