

papiNet

DeliveryMessage

papiNet Standard - Version 2.31

Documentation

Global Standard for the Paper and Forest Products Supply Chain

> Build V2R31_20240321 Date 2024-04-14

Production Release

Copyright

Copyright 2000 - 2024 Papinet SNC ("papiNet") the "Copyright Owner". All rights reserved by the Copyright Owner under the laws of the United States, Belgium, the European Economic Community, and all states, domestic and foreign. This document may be downloaded and copied provided that all copies retain and display the copyright and any other proprietary notices contained in this document. This document may not be sold, modified, edited, or taken out of context such that it creates a false or misleading statement or impression as to the purpose or use of the papiNet specification, which is an open standard. Use of this Standard, in accord with the foregoing limited permission, shall not create for the user any rights in or to the copyright, which rights are exclusively reserved to the Copyright Owner.

papiNet, and the members of all papiNet Groups (collectively and individually, "Presenters") make no representations or warranties, express or implied, including, but not limited to, warranties of merchantability, fitness for a particular purpose, title, or noninfringement. The presenters do not make any representation or warranty that the contents of this document are free from error, suitable for any purpose of any user, or that implementation of such contents will not infringe any third party patents, copyrights, trademarks or other rights. By making use of this document, the user assumes all risks and waives all claims against Presenters.

In no event shall Presenters be liable to user (or other person) for direct, indirect, special or consequential damages arising from or related to any use of this document, including, without limitation, lost profits, business interruption, loss of programs, or other data on your information handling system even if Presenters are expressly advised of the possibility of such damages.

Use of Documents in papiNet Implementations

Documents may be used as templates for a papiNet implementation. The Presenters grant the right to modify and edit them to fit an actual implementation project provided all copies display the copyright and any other proprietary notices contained in this document. Such modified documents must not be distributed beyond the trading partners implementing or maintaining a papiNet connection.

Table of Contents

Copyright	2
Use of Documents in papiNet Implementations	
Table of Contents	
DeliveryMessage Documentation	
DeliveryMessage e-Document Overview	
The Scope of the DeliveryMessage	
DeliveryMessageType [attribute]	
Business Rules for DeliveryMessage	
Processing the DeliveryMessage	
Understanding the Diagrams and Content	
DeliveryMessage Root Element	
DeliveryMessage	
Primary Elements	
DeliveryMessageHeader	
DeliveryMessageLineItem	
DeliveryMessageSummary	
Appendix	
Using the PackageInformation element	
DeliveryMessage Business Scenarios	
DeliveryMessage Scenario Listing	
Scenario A	
Scenario B	
Scenario D	
Scenario E	
Scenario F	
Scenario G	
Scenario H	
Scenario I	

DeliveryMessage Documentation

DeliveryMessage e-Document Overview

The DeliveryMessage e-Document enables the sender to describe the contents and configuration of a shipment at various levels of detail.

The DeliveryMessage e-Document specifies the details of a delivery that is either being despatched or will be despatched at a later time. The attribute DeliveryMessageType controls the usage of the DeliveryMessage. A seller can send a DeliveryMessage to one or more receivers, including the ship-to and/or buyer parties. Delivery messages are also sent to and from logistics partners.

The DeliveryMessage can be used as a response to call cff, delivery instruction and loading instruction when a delivery from a warehouse is requested. A DeliveryMessage e-Document fulfils the same or similar role as a delivery note, manifest, weigh list, tally sheet, advanced shipping notice, loading order, or packing specification.

The Scope of the DeliveryMessage

The DeliveryMessage includes:

- The date on which goods were despatched or will be ready for despatch to a single ship-to party.
- Consignment details such as purchase order, product, package information, and weights.
- Tracking details such as the route of delivery.
- One or more DeliveryLeg(s) specifying the delivery route. Each DeliveryLeg may include transport information that details the mode, vehicle, unit, and loading information.

Using this information, the receiver can:

- Begin the customs clearance process, for international shipments.
- Prepare for receipt of goods.
- Reconcile the physically delivered goods with those reported.
- Reconcile the list of delivered goods with the invoice for those goods.
- Update stock records

A DeliveryMessage cannot be used to return goods to the seller.

DeliveryMessageType [attribute]

DeliveryMessageType defines the type of DeliveryMessage.

This item is restricted to the following list.

DeliveryMessage

A delivery message type that contains optional routing information, quantities at the DeliveryMessageLineItem level, and details at the

DeliveryMessageLineItemDetail level. The seller uses a DeliveryMessage to provide delivery details to the ship-to party and tracking information.



InitialShipmentAdvice

A delivery message type that contains detailed routing information, quantities at the DeliveryMessageLineItem level and optionally details at the DeliveryMessageLineItemDetail level. The seller uses the InitialShipmentAdvice to provide preliminary notification of shipment routing and quantities (can be used as an advanced notice of delivery). The quantities indicated may not necessarily be delivered—for example, if there is damage in transit or the delivery is rerouted to another destination.

LoadedSpecification

A delivery message type that contains a specification of loaded goods on a transport unit (e.g. container, rail wagon). A loading specification (LoadedSpecification) can contain goods belonging to many suppliers and buyers and is normally referring to a Loading Instruction.

ShipmentAdvice

A delivery message type that contains a specification of goods, that are dispatched and will be delivered to a warehouse. A ShipmentAdvice can refer to a Delivery Instruction Sequence or a CallOff, but is normally also used for notifying a receiving warehouse operator of shipments to the warehouse.

Waybill

The forwarding agreement or carrying agreement that is used as a receipt for cargo and as a contract of carriage.

Business Rules for DeliveryMessage

General Business Rules

Identifier	Business Rule	
DEL001	[obsolete]	
DEL002	A DeliveryMessage can have only one ShipToParty.	
DEL003	[obsolete]	
DEL004	[obsolete]	
DEL005	[obsolete]	
DEL006	[obsolete]	
DEL007	[obsolete]	
DEL008	In the case of a mixed pallet with multiple products from different PurchaseOrderLineItem(s), the same pallet identifier can be included in multiple DeliveryMessageLineItem(s).	
DEL009	[obsolete]	

Identifier	Business Rule
DEL010	[obsolete]
DEL011	See the following sections for different e-Document types.
DEL012	PackageInformation is a hierarchy that represents package details. For example, box, pallet, reel, sheet, etc. Each level has an identifier field used to specify the identifier of the item according to a defined numbering schemes.
DEL013	Delivery messages must be processed in ascending date time order using DeliveryMessageDate to ensure the correct processing of replacements and/or cancellations.
DEL014	[obsolete]
DEL015	When InstructionByType is ByMillOrder then DeliveryMessageReference OrderNumber AssignedBy Mill and MillCharacteristics are mandatory on delivery message line item.
DEL016	When InstructionByType is ByPurchaseOrder PurchaseOrderInformation is mandatory on delivery message line item then Buyer should be defined by BuyerParty or OtherParty.
DEL017	When InstructionByType is ByProduct then Product is mandatory on delivery message line item.
DEL018	SenderParty and ReceiverParty in DeliveryMessageHeader are mandatory, by business rule. (In order to maintain compatability with earlier versions of the standard the schema has not been updated to enforce this rule, at this time.
DEL019	Only a single instance of DeliveryDestination is allowed in DeliveryLeg.
DEL020	ShipToCharacteristics is mandatory for all delivery message types (DeliveryMessageType) except for LoadedSpecification.

Business Rules for DeliveryMessageType equal to DeliveryMessage

DEL011a	PackageInformation is required for a
	DeliveryMessage.

Business Rules for DeliveryMessageType equal to InitialShipmentAdvice

Identifier	Business Rule
DEL011b	PackageInformation is optional for an
	InitialShipmentAdvice

Business Rules for DeliveryMessageType equal to LoadedSpecification

Identifier	Business Rule
	PackageInformation is required for a LoadedSpecification.

Business Rules for DeliveryMessageType equal to ShipmentAdvice

Identifier	Business Rule
	PackageInformation is required for a ShipmentAdvice.

Processing the DeliveryMessage

DeliveryMessage processing depends on the value in the status field at the e-Document root level. There is only one status field,

DeliveryMessageStatusType, at the e-Document root level. All delivery message types are processed in the same way.

Status Values Used When Processing the DeliveryMessage

The following DeliveryMessageStatusType attributes are used at the DeliveryMessage level:

- Original The supplied information is the first version of that information.
- Cancelled The supplied information has been cancelled. Items that have been cancelled are not included in totals on the summary levels of the e-document.
- Replaced The supplied information is replacing earlier supplied information. The receiver should revalidate the information in their system based upon the entire information received.

Understanding the Diagrams and Content

This section provides a graphical view of the schema structures, a discussion of the item's children. You can find additional information about papiNet and the standard at www.papiNet.org.

The graphics contain content model indicators, cardinality indicators, and data type information.

Associated with each graphic are the definitions for the parent item and any associated child items. All attributes are listed first, followed by the elements.

The following information should help you interpret and understand this standard. Please note the following:

- Content Model and Cardinality operate together to determine if the element or attribute are required in the instance document.
- The same attribute can never appear multiple times in the same element so, you will never see a multiple cardinality indicator.

Content model indicators:

There are three possible types of content: "sequence", "choice", and "all". The papiNet standard currently does not use the "all" construct.

• (sequence)

The sequence of the items to the right of the graphic (or below the text) is required.

• (choice)

A choice of the items to the right of the graphic (or below the text) is permitted.

• (all)

All the items to the right of the graphic are required.

Cardinality indicators:

• Dotted line around element or attribute.

A single instance of the item can optionally exist.

- Dotted line around item with range indicated below.
 - Multiple instances of the item can optionally exist.
- Solid line around item.

A single instance of the item must exist.

Solid line around item with range indicated below

At least one instance must exist; multiple instances can optionally exist.

Datatype indication:

When a data type is assigned to an element (either a simple type or complex type the name of the data type is presented beneath the item name in the graphic.

• In some cases additional information about the data type is presented (the default value).

Elements can either have content that is textual/numeric in nature or content that is made up of additional elements and/or attributes.

- When the content is textual/numeric in nature "three straight horizontal lines" will appear in the upper left-hand corner of the graphic. Pay attention to these elements because they are where you will be entering your information.
- When the content is made up of additional elements and/or attributes a "gray-box" will appear on the right-hand side of the graphic.
- If the graphic shows both the horizontal lines and the gray-box then, in the papiNet standard, the content below the element are attributes.

DeliveryMessage Root Element

DeliveryMessage

The DeliveryMessage element is the root element for the DeliveryMessage e-Document.

The DeliveryMessage e-Document enables the sender to describe the contents and configuration of a shipment at various levels of detail.

DeliveryMessageType [attribute]

DeliveryMessageType is mandatory. A single instance is required.

DeliveryMessageType defines the type

of DeliveryMessage.

This item is restricted to the following list.

DeliveryMessage

A delivery message type that contains optional routing information, quantities at the DeliveryMessageLineItem level, and details at the

DeliveryMessageLineItemDetail level. The seller uses a DeliveryMessage to provide delivery details to the ship-to party and tracking information.

InitialShipmentAdvice

A delivery message type that contains detailed routing information, quantities at the DeliveryMessageLineItem level and optionally details at the DeliveryMessageLineItemDetail level. The seller uses the InitialShipmentAdvice to provide preliminary notification of shipment routing and quantities (can be used as an advanced notice of delivery). The quantities indicated may not necessarily be delivered—for example, if there is damage in transit or the delivery is rerouted to another destination.

LoadedSpecification

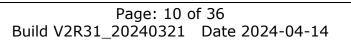
A delivery message type that contains a specification of loaded goods on a transport unit (e.g. container, rail wagon). A loading specification (LoadedSpecification) can contain goods belonging to many suppliers and buyers and is normally referring to a Loading Instruction.

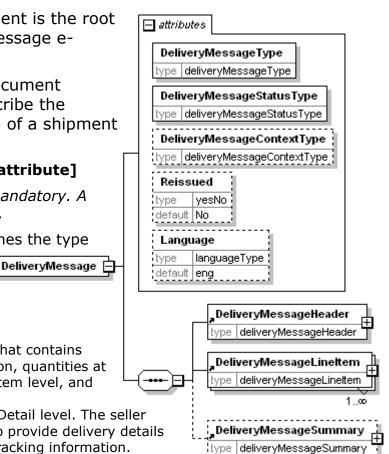
ShipmentAdvice

A delivery message type that contains a specification of goods, that are dispatched and will be delivered to a warehouse. A ShipmentAdvice can refer to a Delivery Instruction Sequence or a CallOff, but is normally also used for notifying a receiving warehouse operator of shipments to the warehouse.

Waybill

The forwarding agreement or carrying agreement that is used as a receipt for cargo and as a contract of carriage.





DeliveryMessageStatusType [attribute]

DeliveryMessageStatusType is mandatory. A single instance is required.

Identifies the status of the entire DeliveryMessage (in other words, at the root level).

This item is restricted to the following list.

Cancelled

The supplied information has been cancelled. Items that have been cancelled are not included in totals on the summary levels of the e-document.

Original

The supplied information is the first version of that information.

Replaced

The supplied information is replacing earlier supplied information. The receiver should revalidate the information in their system based upon the entire information received.

DeliveryMessageContextType [attribute]

DeliveryMessageContextType is optional. A single instance might exist.

Communicates the reason for this delivery. If not present then this is a standard, typical delivery.

This item is restricted to the following list.

Return

The delivery supports the goods return process.

Reissued [attribute]

Reissued is optional. A single instance might exist.

Either "Yes" or "No".

This item is restricted to the following list.

Yes

No

Language [attribute]

Language is optional. A single instance might exist.

The valid Alpha 2- and Alpha 3-character list of language codes in the ISO 639-1 and 639-2 international standards.

Information on the content of this attribute is available at: https://www.loc.gov/standards/iso639-2/php/code_list.php

(sequence)

The sequence of items below is mandatory. A single instance is required.

DeliveryMessageHeader

DeliveryMessageHeader is mandatory. A single instance is required.

The DeliveryMessageHeader contains information common to the entire delivery.

DeliveryMessageLineItem

DeliveryMessageLineItem is mandatory. One instance is required, multiple instances might exist.

The DeliveryMessageLineItem specifies details for an individual delivery line.

DeliveryMessageSummary

DeliveryMessageSummary is optional. A single instance might exist.

Summary information that applies to the entire DeliveryMessage.

Primary Elements

DeliveryMessageHeader

The DeliveryMessageHeader contains information common to the entire delivery.

(sequence)

The sequence of items below is mandatory. A single instance is required.

DeliveryMessageNumber

DeliveryMessageNumber is mandatory. A single instance is required.

A unique delivery identifier assigned to each DeliveryMessage as agreed between the trading partners.

TransactionHistoryNumber

TransactionHistoryNumber is optional. A single instance might exist.

A sequential number that keeps track of the version of a document.

However when the document is a confirmation document, in which case the

DeliveryMessageHeader

type deliveryMessageHeader

TransactionHistoryNumber refers to the trigger transaction for the confirmation.

DeliveryMessageDate

DeliveryMessageDate is mandatory. A single instance is required.

The Date and Time when the DeliveryMessage was issued.

DeliveryMessageReason

DeliveryMessageReason is optional. Multiple instances might exist.

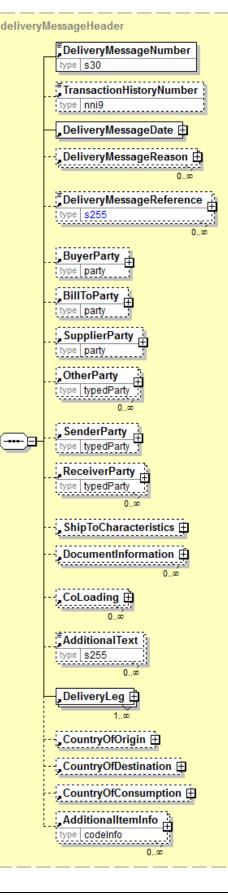
A group item containing the reason for issuing the DeliveryMessage e-Document.

DeliveryMessageReference

DeliveryMessageReference is optional. Multiple instances might exist.

An element that identifies the relevant references pertaining to the DeliveryMessage, identified by DeliveryMessageReferenceType.

BuyerParty



BuyerParty is optional. A single instance might exist.

The legal entity to which the product is sold. Also commonly referred to as the soldto party or customer. If no OtherParty is defined as the Payer, the Buyer is the Payer.

BillToParty

BillToParty is optional. A single instance might exist.

The address where the Invoice is to be sent.

SupplierParty

SupplierParty is optional. A single instance might exist.

The organisation or business entity responsible for providing the product. SupplierParty is also the seller of the product, if Seller is not specified as OtherParty = Seller.

OtherParty

OtherParty is optional. Multiple instances might exist.

An organisation or business entity other than those specifically detailed within a e-Document.

SenderParty

SenderParty is optional. A single instance might exist.

The business entity issuing the e-Document, the source of the document.

• The entity responsible for the content. If the sender party has out sourced the message service to a third party the SenderParty is the issuer of the e-Document and not the party performing the transmission service of the electronic message.

ReceiverParty

ReceiverParty is optional. Multiple instances might exist.

The business entity for whom the e-Document is intended, the destination of the document.

• The entity interested in the content. If the receiver party has outsourced the message service to a third party the ReceiverParty is the intended party for the e-Document and not the party performing the receiving service of the electronic message.

ShipToCharacteristics

ShipToCharacteristics is optional. A single instance might exist.

A group item that provides information important for the Ship-To Party.

DocumentInformation

DocumentInformation is optional. Multiple instances might exist.

A group element containing a specification of required documents in the business process. Additional free text to be printed on documents can also be specified.

CoLoading

CoLoading is optional. Multiple instances might exist.

A group item specifying information about items to be loaded or loaded on the same transport unit.

Used to identify:

Delivery together to the drop point

- Transport Orders stuffed together in a container
- Transport Orders not splittable

AdditionalText

AdditionalText is optional. Multiple instances might exist.

A text field that is used to communicate information not previously defined or for special instructions. To be used only for circumstances not covered by specific elements.

DeliveryLeg

DeliveryLeg is mandatory. One instance is required, multiple instances might exist.

A DeliveryLeg details the sequence, origin, transportation, and destination of each part of the delivery. More than one leg may be required if there is a change of mode, vehicle, or carrier.

• Although transportation information is optional, it is strongly recommended that any transportation information available be sent.

CountryOfOrigin

CountryOfOrigin is optional. A single instance might exist.

The country of origin for the material.

CountryOfDestination

CountryOfDestination is optional. A single instance might exist.

The country where the goods will be, or were, shipped to.

CountryOfConsumption

CountryOfConsumption is optional. A single instance might exist.

The country of consumption for the material.

AdditionalItemInfo

AdditionalItemInfo is optional. Multiple instances might exist.

A grouping element that contains information about additional items specified by an agency. Restricted use of this element is recommended.

DeliveryMessageLineItem

The DeliveryMessageLineItem specifies details for an individual delivery line.

ShipmentComplete [attribute]

ShipmentComplete is optional. A single instance might exist.

Indicates that all shipments for the particular delivery item are complete

This item is restricted to the following list.

Yes

No

The default value.



DeliveryMessageLineItem

InstructionByType is optional. A single instance might exist.

Provides the type for how goods are identified on group level when instructed for loading or delivery.

This item is restricted to the following list.

ByMillOrder

Goods are identified on group level by mill order and mill order line item.

ByProduct

Goods are identified on group level by a product specification with all required product details.

ByPurchaseOrder

Goods are identified on group level by purchase order and purchase order line item.

(sequence)

The sequence of items below is mandatory. A single instance is required.

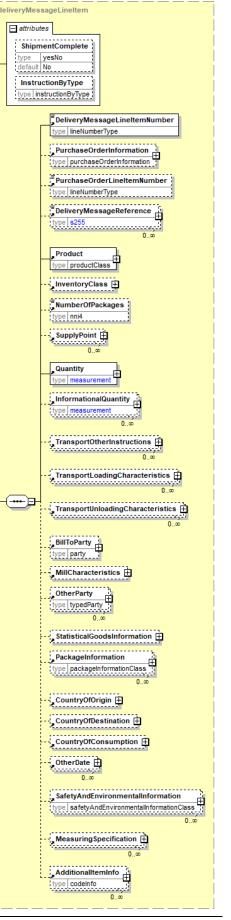
DeliveryMessageLineItem Number

DeliveryMessageLineItemNumber is mandatory. A single instance is required.

The sequential number that uniquely identifies the delivery line item.

PurchaseOrderInformation

PurchaseOrderInformation is optional. A single instance might exist.



A group item containing information unique to this purchase order, which is provided by the buyer. PurchaseOrderInformation can be optional in the supply chain. Invoices are created without having a Purchase Order in Vendor Managed Inventory. Freight invoices also will not have a Purchase Order number.

PurchaseOrderLineItemNumber

PurchaseOrderLineItemNumber is optional. A single instance might exist.

The sequential number that uniquely identifies the purchase order line item.

DeliveryMessageReference

DeliveryMessageReference is optional. Multiple instances might exist.

An element that identifies the relevant references pertaining to the DeliveryMessage, identified by DeliveryMessageReferenceType.

Product

Product is mandatory. A single instance is required.

Product is a group item defining the article and its characteristics. Product is used to specify product characteristics organized by ProductIdentifier, ProductDescription, and Classification. Book Manufacturing, Label Stock, Paper, Pulp, Recovered Paper, Wood Products, and Virgin Fibre market segments have defined their product characteristics and conversion features for implementation in papiNet.

InventoryClass

InventoryClass is optional. A single instance might exist.

A group item containing information about status of inventory and goods items.

NumberOfPackages

NumberOfPackages is optional. A single instance might exist.

The number of packages in the delivery.

SupplyPoint

SupplyPoint is optional. Multiple instances might exist.

Grouping element that contains items describing a supply point. A SupplyPoint belongs to a LocationParty, e.g. in a DeliveryOrigin or DeliveryDestination, and describes where goods are stored and can be loaded or unloaded. A SupplyPoint can for example be a loading or unloading gate at a warehouse or a road side landing at a logging area in the forest.

Quantity

Quantity is mandatory. A single instance is required.

The Quantity element contains attributes that provide information about the type of quantity that is being communicated, the context in which the particular quantity is to be viewed, and (if the quantity represents an adjustment) an adjustment type.

The Quantity element contains three child elements that enable you to communicate a range of values for the quantity and a target or actual value. It is at this level (Value, RangeMin, and RangeMax) that the unit of measure is specified. This permits the range to be specified in a different unit of measure than the target.

InformationalQuantity

InformationalQuantity is optional. Multiple instances might exist.

A quantity given in a valid UOM used for information purposes only (not for

calculation). For example, an ordered quantity was 100 reels as opposed to the invoice quantity of 20,000 pounds.

TransportOtherInstructions

TransportOtherInstructions is optional. Multiple instances might exist.

A group item defining any other instructions for the transport not covered in the description of transport mode, vehicle, unit, and loading characteristics or defining an alternative description for the categories mentioned above.

TransportLoadingCharacteristics

TransportLoadingCharacteristics is optional. Multiple instances might exist.

A group item defining how the transported items are to be loaded.

TransportUnloadingCharacteristics

TransportUnloadingCharacteristics is optional. Multiple instances might exist A group item defining how the transported items are to be unloaded.

BillToParty

BillToParty is optional. A single instance might exist.

The address where the invoice is to be sent.

MillCharacteristics

MillCharacteristics is optional. A single instance might exist.

A group item defining the mill party and machine identifier where a product is or was produced.

OtherParty

OtherParty is optional. Multiple instances might exist.

An organisation or business entity other than those specifically detailed within a business document.

StatisticalGoodsInformation

StatisticalGoodsInformation is optional. A single instance might exist.

A group item containing statistical information about handled or traded goods.

PackageInformation

PackageInformation is optional. Multiple instances might exist.

The purpose of the PackageInformation structure is to clearly identify physical handling items that constitute the delivery.

PackageInformation is the highest level of product packaging it describes the shipping or warehousing unit.

- If you are communicating a package, usually for logistics or transport purposes, you should include the PackageType, Identifier, ItemCount, and Quantity. (Note: you still have the ability to describe the item with one of the "named" items.)
- If you are communicating one of the named Items there is no need to include PackageType, Identifier, ItemCount, and Quantity.

Since either of these two approaches can be used the entire contents of this element are optional even though the parent may be required. It is expected that you will fill in the appropriate details.

CountryOfOrigin

CountryOfOrigin is optional. A single instance might exist.

The country of origin for the material.

CountryOfDestination

CountryOfDestination is optional. A single instance might exist.

The country where the goods will be, or were, shipped to.

CountryOfConsumption

CountryOfConsumption is optional. A single instance might exist.

The country of consumption for the material.

OtherDate

OtherDate is optional. Multiple instances might exist.

A date that may not be specifically detailed within a document (example: print date at the PurchaseOrderLineItem).

SafetyAndEnvironmentalInformation

SafetyAndEnvironmentalInformation is optional. Multiple instances might exist.

Name of certification type, if any, on the goods (For example, FSC, PEFC). SafetyAndEnvironmental needs a value or measurement to communicate the percentage of the product is certified (for example, 75% is certified by the indicated agency).

MeasuringSpecification

MeasuringSpecification is optional. Multiple instances might exist.

A grouping element that contains a specification for measurement procedures for a measuring party at a measuring location.

AdditionalItemInfo

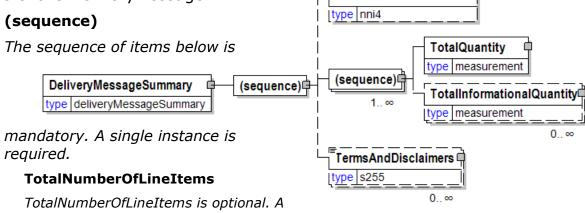
AdditionalItemInfo is optional. Multiple instances might exist.

A grouping element that contains information about additional items specified by an agency. Restricted use of this element is recommended.

TotalNumberOfLineItems

DeliveryMessageSummary

Summary information that applies to the entire DeliveryMessage.



single instance might exist.

The total number of individual line items in the document, regardless of the status or type.

(sequence)

The sequence of items below is mandatory. One instance is required, multiple instances might exist.

TotalQuantity

TotalQuantity is mandatory. A single instance is required.

The total quantity of similar items in the business document. TotalQuantity is primarily used in the summary section of documents where it is repeatable to permit totaling for different units of measure.

TotalInformationalQuantity

TotalInformationalQuantity is optional. Multiple instances might exist.

A quantity that is used to communicate related information about the parent element. This element represents a total that is derived from individual line items.

TermsAndDisclaimers

TermsAndDisclaimers is optional. Multiple instances might exist.

An element that contains legal information with an indication of what the Language is.

Appendix

Using the PackageInformation element

The purpose of the PackageInformation structure is to clearly identify physical handling items that constitute the delivery. A number of different package types are currently supported by the DeliveryMessage (Box, Pallet, PulpUnit, ReelPackage, etc).

Each package, or handling unit, may be composed of further packages or items, for example, PulpUnit(s) [PulpUnit(s) are indicated as PackageInformation@PackageType = PulpUnit] are composed of Bales; Reel packages are composed of Reels; a Pallet may be composed of Boxes and Reels. This relationship is supported by the PackageInformation structure.

Note that uses of further levels in the PackageInformation structure (BaleItem, BoxItem, ReelItem, ReamItem, and SheetItem) are only required if:

- the components of the package themselves carry identifiers and this information is required for updating inventory systems
- detailed characteristics of the item must also be sent in the e-Document (For example, DeliveryMessageReelCharacteristics)

The following examples are provided to illustrate usage.

• Twenty single reel packages with no detail characteristics required



• Twenty single reel packages with DeliveryMessageReelCharacteristics

1	-2	xml version = "1.0" encoding = "UTF-8"?>
2		DeliveryMessage xmlns:xsi = "http://www.w3.org/2001/XMLSchema-instance" DeliveryMessageStatusType = "Original"
2		eliveryMessageType = "DeliveryMessage" xsi:noNamespaceSchemaLocation = "DeliveryMessageV2R30,xsd">
2		
3	P	<deliverymessageheader></deliverymessageheader>
35	9	<deliverymessagelineitem></deliverymessagelineitem>
36		Control Con
37	•	<product></product>
40		<numberofpackages>20</numberofpackages>
41	•	<quantity quantitytype="GrossWeight" quantitytypecontext="Delivered"></quantity>
44	ė.	<packageinformation packagetype="ReelPackage"></packageinformation>
45		<identifier identifiercodetype="Supplier" identifiertype="Barcode">XYZ12345</identifier>
46	\ominus	<pre></pre> ltemCount>
47		Value UOM = "Reel">1
48	-	
49	0	<quantity quantitytype="GrossWeight" quantitytypecontext="Delivered"></quantity>
50	I	<value uom="Kilogram">1177</value>
51	-	
52	6	<reelltem></reelltem>
53	Ť	<pre></pre> dentifier IdentifierCodeType = "Supplier" IdentifierType = "Barcode">XYZ12345//dentifier>
54		<pre></pre>
55	4	>DeliveryMessageReelCharacteristics>
56		<pre></pre>
57	Y	<pre></pre> <pre><</pre>
58		
59	Ţ	
60	9	<quantity quantitytype="GrossWeight"></quantity>
61		<pre><value uom="Kilogram">1177</value></pre>
62	-	<pre></pre>
63	-	
64		
65	\ominus	<packageinformation packagetype="ReelPackage"></packageinformation>
66		<identifier identifiercodetype="Supplier" identifiertype="Barcode">ABC98765</identifier>
67	_ ⊖	<pre></pre> ltemCount>
68		Value UOM = "Reel">1
69	-	
70	0	<quantity quantitytype="GrossWeight" quantitytypecontext="Delivered"></quantity>
71		<value uom="Kilogram">1172</value>
72	-	/Quantity>
73	6	<reelltem></reelltem>
74	Ť	<pre></pre> dentifier IdentifierCodeType = "Supplier" IdentifierType = "Primary">ABC98765 /dentifier
75		<pre></pre> dentifier IdentifierCodeType = "Supplier" IdentifierType = "Primary">ABC98765 /dentifier
76		<deliverymessagereelcharacteristics></deliverymessagereelcharacteristics>
77		<pre></pre> <pre><</pre>
78	Ť	<pre></pre> <pre><</pre>
79		
80	_	
81	6	<pre></pre>
82	Ť	Value UOM = "Kilogram">1172
83		
84		
85		
86	L.	
87	Ψ	<deliverymessagesummary></deliverymessagesummary>
92	- </td <td>DeliveryMessage></td>	DeliveryMessage>

• Twenty reel packages containing two reels each, no detail characteristics required.

1 2		xml version="1.0" encoding="UTF-8"?>)eliveryMessage xmlns:xsi="http://www.w3.org/2001/XMLSchema-instance" DeliveryMessageStatusType="Original"
-		eliveryMessageType="DeliveryMessage" xsi:noNamespaceSchemaLocation="DeliveryMessageV2R30.xsd">
3	•	<deliverymessageheader></deliverymessageheader>
35	Ģ	<deliverymessagelineltem></deliverymessagelineltem>
36		<deliverymessagelineltemnumber>1</deliverymessagelineltemnumber>
37	•	<product></product>
40		<numberofpackages>20</numberofpackages>
41	0	<quantity quantitytype="GrossWeight" quantitytypecontext="Delivered"></quantity>
44	\ominus	<packageinformation packagetype="ReelPackage"></packageinformation>
45		<pre></pre> dentifier IdentifierType="Barcode" IdentifierCodeType="Supplier">XYZ12345 /dentifier
46	\ominus	<temcount></temcount>
47		<pre></pre>
48	L .	
49	9	<quantity quantitytype="GrossWeight" quantitytypecontext="Delivered"></quantity>
50		 <!--</td-->
51 52	6	
53	Ϋ́	Comparison of the second se
54	6	Quantity QuantityType="GrossWeight">
55	Ť	<pre><value uom="Kilogram">1177</value></pre>
56	-	
57	-	
58	0	<reelltem></reelltem>
59		<identifier identifiercodetype="Supplier" identifiertype="Primary">XYZ12345</identifier>
60	e -	<quantity quantitytype="GrossWeight"></quantity>
61		<value uom="Kilogram">588</value>
62	-	
63	E.	
64	9	<reelltem></reelltem>
65		<identifier identifiercodetype="Supplier" identifiertype="Primary">XYZ12348</identifier>
66	9	<quantity quantitytype="GrossWeight"></quantity>
67		
68 69		<pre> </pre>
70		
71	6	<packageinformation packagetype="ReelPackage"></packageinformation>
72	Ĭ	<pre></pre> <pre><</pre>
73	6	
74	Ť	<value uom="Reel">2</value>
75	-	
76	\diamond	<quantity quantitytype="GrossWeight"></quantity>
77		<value uom="Kilogram">1172</value>
78	ŀ	
79	0	<reelltem></reelltem>
80		<identifier identifiercodetype="Supplier" identifiertype="Primary">ABC98765</identifier>
81	9	 <quantity quantitytype="GrossWeight" quantitytypecontext="Delivered"></quantity>
82		Value UOM="Kilogram">586
83		
84 85	1	<reelltem></reelltem>
86	9	Ceentern Identifier IdentifierCodeType="Supplier" IdentifierType="Primary">ABD45362 /dentifier
87		<pre><quantity quantitytype="GrossWeight"></quantity></pre>
88	Ĭ	<pre></pre>
89	-	
90	-	
91	-	
92	-	
93	0	<deliverymessagesummary></deliverymessagesummary>
98	└ </td <td>DeliveryMessage></td>	DeliveryMessage>
99		

• Ten PulpUnit(s) consisting of 6 bales, but with no bale information required.

1	</th <th>xml version = "1.0" encoding = "UTF-8"?></th>	xml version = "1.0" encoding = "UTF-8"?>	
2	Content of the state of the		
	DeliveryMessageType = "DeliveryMessage" xsi:noNamespaceSchemaLocation = "DeliveryMessageV2R30.xsd">		
3	+	<deliverymessageheader></deliverymessageheader>	
35	0	<deliverymessagelineitem></deliverymessagelineitem>	
36		<deliverymessagelineitemnumber>1</deliverymessagelineitemnumber>	
37	0	<product></product>	
38		ProductIdentifier ProductIdentifierType = "BrandName" Agency = "Seller">ourProduct	
39			
40		<numberofpackages>10</numberofpackages>	
41	\Rightarrow	<quantity quantitytype="GrossWeight" quantitytypecontext="Delivered"></quantity>	
42		<value uom="Kilogram">1177</value>	
43			
44	(<packageinformation packagetype="PulpUnit"></packageinformation>	
45		XYZ12345	
46	(<pre></pre>	
47		<pre><value uom="Bale">6</value></pre>	
48			
49	P	 <quantity quantitytype="AirDryWeight" quantitytypecontext="Delivered"></quantity> 	
50		<pre><value uom="Kilogram">3050</value></pre>	
51			
52	LE .		
53	9	<packageinformation packagetype="PulpUnit"></packageinformation>	
54		<ldentifier identifiercodetype="Supplier" identifiertype="Barcode">ABC98765</ldentifier>	
55	P	<itemcount></itemcount>	
56		<pre></pre>	
57	L.		
58	9	<quantity quantitytype="GrossWeight"></quantity>	
59		 <l< td=""></l<>	
60 61		Quantity	
62			
63		<deliverymessagesummary></deliverymessagesummary>	
68		DeliveryMessage>	
00	~1	Jenner Annessages	

• This example is for a single pallet consisting of 10 boxes. Pallet is stretch wrapped and has its own identifier.

1	<pre><?xml version = "1.0" encoding = "UTF-8"?></pre>		
2	ColliveryMessage xmlns:xsi = "http://www.w3.org/2001/XMLSchema-instance" DeliveryMessageStatusType = "Original"		
	De	liveryMessageType = "DeliveryMessage" xsi:noNamespaceSchemaLocation = "DeliveryMessageV2R30.xsd">	
3	+	<deliverymessageheader></deliverymessageheader>	
35	9	<deliverymessagelineltem></deliverymessagelineltem>	
36	I	<deliverymessagelineltemnumber>1</deliverymessagelineltemnumber>	
37	+	<product></product>	
40	Ť	<numberofpackages>1</numberofpackages>	
41	6	<quantity quantitytype="GrossWeight" quantitytypecontext="Delivered"></quantity>	
42	Ť		
43			
44		<packageinformation packagetype="Pallet"></packageinformation>	
45	Ϋ́	<pre></pre>	
46		<pre></pre>	
47	Y	<pre></pre>	
48			
49		<pre></pre>	
50	Ϋ́	<pre> </pre>	
51			
52		<boxtem></boxtem>	
53	Y	<pre></pre>	
54		<pre></pre>	
55	Ϋ́	<pre><value uom="Ream">10</value></pre>	
56			
57		<pre></pre> <pre><</pre>	
58	Y	Value UOM = "Kilogram">23	
59			
60			
61	6	<boxitem></boxitem>	
62	Ϋ́	<pre><pre></pre><pre></pre><pre></pre></pre>	
63	6	<pre></pre>	
64	Y	<pre><value uom="Ream">10</value></pre>	
65			
66		 <quantity quantitytype="GrossWeight"></quantity> 	
67	Y	<pre><granting duality="" rype="Gloss" weight=""> </granting></pre>	
68			
69			
70			
71			
72	OpenversymessageLineiten OpenversymessageSummary>		
77			
		sum symbology s	

DeliveryMessage Business Scenarios

DeliveryMessage Scenario Listing

Scenario A	A DeliveryMessage is sent that specifies reels packed on pallets.
Scenario B	A DeliveryMessage is sent that specifies many reels packed in reel packages.
Scenario C	[obsolete]
Scenario D	A DeliveryMessage is sent that details sheets packed in reams which are packed in boxes.
Scenario E	A DeliveryMessage is sent that specifies multiple delivery legs.
Scenario F	A DeliveryMessage is sent that specifies a mixed product pallet that combines reels and reams of sheets on the same pallet.
Scenario G	A DeliveryMessage of type "InitialShipmentAdvice" is sent to the Buyer that does not include delivery items.
Scenario H	A DeliveryMessage is sent that corrects an erroneous DeliveryMessage.
Scenario I	A DeliveryMessage is sent that cancels an erroneous DeliveryMessage

Scenario A

e-	DeliveryMessage
Document	
Туре	DeliveryMessage
Scenario	A DeliveryMessage is sent that specifies reels packed on pallets.
Outcome	Delivery is recorded as shipped in the Buyer's system
Initiator	Supplier
Receiver	Buyer
Trigger	Goods are ready for Delivery
Step 1.	Supplier sends a DeliveryMessage that corresponds to one PurchaseOrderInformation, PurchaseOrderLineItemNumber combination. Each

 PackageInformation specifies the Pallets that are sent and the Reels that are contained in each Pallet. Pallet is the highest packing level in the Use Case so the PackageInformation@PackageType is "Pallet". PackageInformation can occur multiple times. The MixedProductPalletIndicator on Pallet is set to "No" because only Reels from one order are on this Pallet Identifier is used to distinguish the Pallet ItemCount is the count of the number of Reels on this Pallet Quantity contains the GrossWeight which is the full weight of the Pallet, Wrapping and Reels InformationalQuantity specifies an AdjustmentType which details the weight of any Wrapping or Core InformationalQuantity with QuantityType="NetNetWeight" specifies the usable Reel paper on the pallet
 PackageInformation contains one or more ReelItem(s). A ReelItem details each Reel: Identifier is the Identifier used to distinguish the Reel Quantity contains the GrossWeight which is the full weight of the Reel including Wrapping and Core InformationalQuantity specifies an AdjustmentType which details the weight of any Wrapping or Core InformationalQuantity with QuantityType="NetNetWeight" specify the usable paper on the Reel
Statuses sent with e-Document:DeliveryMessageStatusType = "Original"

Scenario B

e- Document	DeliveryMessage
Туре	DeliveryMessage
Scenario	A DeliveryMessage is sent that specifies many reels packed in reel packages.

Outcome	Delivery is recorded as shipped in the Buyer's system
Initiator	Supplier
Receiver	Buyer
Trigger	Goods are ready for Delivery
Step 1.	 Supplier sends a DeliveryMessage that corresponds to one PurchaseOrderInformation, PurchaseOrderLineItemNumber combination. Each PackageInformation occurrence specifies the reel packages that are sent and the Reels that are contained in each ReelPackages. Reel is the highest packing level in The Use Case so the initial PackageInformation/@PackageType is "ReelPackage". PackageInformation can occur multiple times. Identifier is used to distinguish the reel packages. ItemCount is the count of the number of Reels packed in the ReelPackage. Quantity contains the GrossWeight which is the full weight of the ReelPackage including packaging, wrapping and reels InformationalQuantity specifies an AdjustmentType which details the weight of any Wrapping or Core InformationalQuantity with QuantityType="NetNetWeight" specify the usable paper in the multi-reel package
	 PackageInformation contains two or more ReelItem(s). A ReelItem details each Reel: Identifier is the Identifier used to distinguish the Reel Quantity contains the GrossWeight which is the full weight of the Reel including Wrapping and Core InformationalQuantity specifies an AdjustmentType which details the weight of any Wrapping or Core. InformationalQuantity with QuantityType="NetNetWeight" specify the usable paper in the ReelPackage.

Statuses sent within the e-Document:
 DeliveryMessageStatusType = "Original"

Scenario D

e-Document	DeliveryMessage
Туре	DeliveryMessage
Scenario	A DeliveryMessage is sent that details sheets packed in reams which are packed in boxes.
Outcome	Delivery is recorded as shipped in the Buyer's system
Initiator	Supplier
Receiver	Buyer
Preconditions	Goods are ready for Delivery
Step 1.	 Supplier sends a DeliveryMessage that corresponds to one PurchaseOrderInformation, PurchaseOrderLineItemNumber combination. Each PackageInformation occurrence specifies the Boxes that contain the Reams that are sent and optionally may contain SheetItem information. Box is the highest packing level in the Use Case so the PackageInformation@PackageType is Box. PackageInformation can occur multiple times. Identifier is the Identifier used to distinguish the Box ItemCount is the count of the number of Reams packed in the Box Quantity contains the GrossWeight which is the full weight of the Box including packaging InformationalQuantity specifies an AdjustmentType which details the weight of any packaging InformationalQuantity with QuantityType="NetNetWeight" specifies the weight of the Reams in the box, i.e. the Box GrossWeight, less wrapping and packaging.
Continued	Ream is the next highest packing level in the Use

I I	
	 Case. Ream is an optional element selected within PackageInformation. Ream can occur multiple times. Identifier is the Identifier used to distinguish the Ream ItemCount is the count of the number of sheets in the Ream Quantity contains the GrossWeight which is the full weight of the ream including Wrapping InformationalQuantity specifies an AdjustmentType which details the weight of any Wrapping InformationalQuantity with QuantityType="NetNetWeight" specify the usable sheet paper in the Ream
Continued	A SheetItem is optional. It details DateSheeted and DateFinished.A SheetItem does NOT have an Identifier.
Continued	Statuses sent within the e-Document: • DeliveryMessageStatusType = "Original"

Scenario E

-

e-Document	DeliveryMessage
Туре	DeliveryMessage
Scenario	A DeliveryMessage is sent that specifies multiple DeliveryLeg(s).
Outcome	Delivery is recorded as shipped in the Buyer's system
Initiator	Supplier
Receiver	Buyer
Preconditions	Goods are ready for Delivery
Step 1.	 Supplier sends a DeliveryMessage that has multiple DeliveryLeg(s) for the entire e- Document. A DeliveryLeg details the actual transportation origin and destination. It includes: DeliveryLegSequenceNumber which increments starting at 1 DeliveryOrigin includes LocationParty which specifies "CustomerFacility", "Mill", "Port",

P-P-	
	"Terminal", "Warehouse, etc. • DeliveryOrigin Date and Name are projected
	 For each DeliveryLeg, optional Transportation can be specified. TransportModeCharacteristics includes the attribute TransportModeType (e.g. "Rail") TransportVehicleCharacteristics includes the attribute TransportVehicleType (e.g. "Truck") TransportUnitCharacteristics includes the attribute TransportUnitType (e.g. "Trailer") TransportUnitCharacteristics includes the attribute TransportUnitType (e.g. "Trailer") TransportUnitCharacteristics includes the TransportUnitIdentifier (e.g. ID of the Trailer) TransportLoadingCharacteristics and TransportOtherInstructions further describe the Transportation DeliveryTransitTime optionally projects the Days, Hours, and Minutes between Origin and Destination DeliveryDestination includes LocationParty which specifies "CustomerFacility", "Mill", "Port", "Terminal", "Warehouse, etc. DeliveryDestination Date and Name are projected
	Statuses sent within the e-Document: • DeliveryMessageStatusType = "Original"

Scenario F

e-Document	DeliveryMessage
Туре	DeliveryMessage
Scenario	A DeliveryMessage is sent that specifies a mixed product pallet that combines reels and reams of sheets on the same pallet.
Outcome	Delivery is recorded as shipped in the Buyer's system
Initiator	Supplier
Receiver	Buyer
Preconditions	Goods are ready for Delivery
Step 1.	Supplier sends a DeliveryMessage that

	corresponds to two different PurchaseOrderInformation, PurchaseOrderLineItemNumber combinations with a request to send both order line items via the same Pallet, Pallet A. Both PackageInformation specify the same pallet and mark it with MixedProductPalletIndicator of "Yes".
Step 2.	Pallet A includes reams of sheets
	 Pallet is the highest packing level in Part 1 of this Use Case so PackageInformation@PackageType is "Pallet". Pallet can occur multiple times. The MixedProductPalletIndicator on PackageInformation is set to "Yes" because Reels and Reams of Sheets are mixed on the Pallet Identifier is the Identifier used to distinguish the Pallet ItemCount is the count of the number of Reams on this Pallet Quantity contains the GrossWeight which is the full weight of the reams on the Pallet including Wrapping InformationalQuantity specifies an AdjustmentType which details the weight of any pallet Wrapping or packaging InformationalQuantity with QuantityType="NetNetWeight" specifies the weight of the Reams on the Pallet, i.e. the GrossWeight of the Reams, less any Pallet wrapping and packaging.
Step 2, Continued	 PackageInformation contains one or more Reams A Ream details each Ream. Ream can occur multiple times. Identifier is the Identifier used to distinguish the Ream ItemCount is the count of the number of Sheets packed in the Ream Quantity contains the GrossWeight which is the full weight of the ream including Wrapping InformationalQuantity specifies an AdjustmentType which details the weight of

	 any Wrapping InformationalQuantity with QuantityType="NetNetWeight" specify the usable sheet paper in the Ream
Step 3.	Pallet A also includes reels
	 Pallet is the highest packing level in Part II of this Use Case so PackageInformation@PackageType is "Pallet". PackageInformation can occur multiple times. The MixedProductPalletIndicator on PackageInformation is set to "Yes" because Reels and Reams of Sheets are mixed on the Pallet Identifier is the Identifier used to distinguish the Pallet Identifier is the Identifier used to distinguish the Pallet Quantity contains the GrossWeight which is the full weight of the ReelItem(s) on the Pallet including pallet Wrapping and packaging. InformationalQuantity specifies an AdjustmentType which details the weight of any pallet Wrapping or packaging InformationalQuantity with QuantityType="NetNetWeight" specifies the weight of the ReelItem(s), less any Pallet wrapping and packaging. PackageInformation contains one or more ReelItem(s)
Step 3, Continued	 A ReelItem details each Reel: Identifier is the Identifier used to distinguish the Reel Quantity contains the GrossWeight which is the full weight of the Reel including Wrapping and Core InformationalQuantity specifies an AdjustmentType which details the weight of any Wrapping or Core InformationalQuantity with QuantityType="NetNetWeight" specify the usable paper on the Reel

Statuses sent within the e-Document:
 DeliveryMessageStatusType = "Original"

Scenario G

e-Document	DeliveryMessage	
Туре	DeliveryMessage	
Scenario	An "InitialShipmentAdvice" type of a DeliveryMessage is sent to the Buyer that does not include delivery items.	
Outcome	Order availability is recorded in the Buyer's system; not full delivery information	
Initiator	Supplier	
Receiver	Buyer	
Preconditions	Goods are ready for Delivery	
XML File	The name of any sample file.	
Trigger	What starts the process?	
Step 1.	 Supplier sends a DeliveryMessage that corresponds to one PurchaseOrderInformation, PurchaseOrderLineItemNumber combination. DeliveryMessageType is set to "InitialShipmentAdvice". There is no description or Identifiers available on the packaging of the delivery, only that the Order is ready for later Call Off. 	
	Statuses sent within the e-Document: • DeliveryMessageStatusType = "Original"	

Scenario H

e-Document	DeliveryMessage
Туре	DeliveryMessage
Scenario	A DeliveryMessage is sent that corrects an erroneous DeliveryMessage.
Outcome	The Original Delivery Information is removed from the Buyer's System and is replaced by the Replacement Delivery Information.
Initiator	Supplier

Receiver	Buyer
Preconditions	Goods were ready for Delivery and an Original DeliveryMessage was sent. The Delivery is in error and should be replaced.
Step 1.	Supplier sends an "Original" DeliveryMessage that corresponds to one or more PurchaseOrderInformation, PurchaseOrderLineItemNumber combination and includes PackageInformation details.
Step 2.	An error in the original DeliveryMessage is noted.
Step 3.	 Supplier replaces the entire DeliveryMessage. DeliveryMessageStatusType is set to "Replaced". The new e-Document contains full replacement information. In the DeliveryMessageReference, the ReferenceType attribute is set to "OriginalDeliveryNumber". The element contains that number.

Scenario I

e-Document	DeliveryMessage	
Туре	DeliveryMessage	
Scenario	A DeliveryMessage is sent that cancels an erroneous DeliveryMessage.	
Outcome	The Cancelled Delivery Information is removed from the Buyer's systems.	
Initiator	Supplier	
Receiver	Buyer	
Preconditions	Goods were ready for Delivery and an Original DeliveryMessage was sent. The Delivery is in error and should be cancelled.	
Step 1.	Supplier sends an "Original" DeliveryMessage that corresponds to one or more PurchaseOrderInformation, PurchaseOrderLineItemNumber combination and includes PackageInformation details.	
Step 2.	An error in the original DeliveryMessage is noted.	
Step 3.	Supplier cancels with a Replacement	
Dage: 25 of 26		

	 DeliveryMessage. DeliveryMessageStatusType is set to "Cancelled". The new e-Document contains no replacement information. In the DeliveryMessageReference, the ReferenceType attribute is set to "OriginalDeliveryNumber". The element contains that number.
--	--